FAIRFIELD POLICE DEPARTMENT

Monthly Report – August 2020

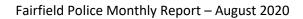




Chief Christopher Lyddy

Fairfield Police Department

www.fpdct.com



This page intentionally left blank.

Section 1: Bureau / Division Reports

Noteworthy Police Work

Field Services Bureau

Other Items

Section 2: Statistical Activity Summary

Calls for Service Totals

Alarm response Summary

Motor Vehicle Activity

Parking Ticket Summary

Criminal Arrest Summary

Domestic Violence Arrest Summary

Calls for Service Breakdown Report

Section 1: Bureau / Division Reports

Noteworthy Police Work

We would like to recognize all police and ECC personnel who worked during Tropical Strom Isaias. During the several hours the storm impacted Fairfield, telecommunicators handled over 1,000 telephone calls and dispatched hundreds of calls for service. Telecommunicators had to stay beyond their scheduled shift, as well as come in on their time off. They were required to prioritize the many calls for service and assign field resources as they became available.

Field personnel were required to work outside during adverse and dangerous conditions responding to calls ranging from trees and wires down to EMS calls to wires on fire and motor vehicle accidents. Officers were ordered to hold over and come in early to supplement normal staffing.

All personnel handled themselves in a professional manner to help Fairfield get through this short but high impact event. They continued to assist residents in the days following the storm by manning charging stations, both at police headquarters and by setting up the command post on Black Rock Turnpike, passing out water and assisting utility companies with traffic control while they worked to restore power.

Retirements

Officer Charles Ricco retired after 30 years of service.



Officer Thomas Steinke retired after 27 years of service. He was hired by the Easton Police Department as a patrol officer.



Promotions

Lieutenant John Bucherati was promoted to captain. He was assigned as the commander of the Administrative Services Bureau.



Sergeant Gregory Gunter was promoted to lieutenant. He was assigned to the Patrol Division as a shift commander.



Pictured with Lt. Gunter is his father, retired Lieutenant Richard Gunter and his uncle, Chief Ronald Sullivan, retired.

Sergeant Matthew
Riendeau was promoted
to lieutenant. He was
placed in command of the
Investigative Division.






Officer Kaesmann was promoted to sergeant. He was assigned to the Patrol Division as a shift supervisor.

Officer Romaine Chamberlain was promoted to sergeant. He was assigned to the Patrol Division as a shift supervisor.



Officer Michael Colwell was promoted to detective. He was assigned to the Investigative Division.





Field Services Bureau

Response to Tropical Storm Isaias on August 4th 2020 with over 550 calls for service in one evening shift.

20-26083 | 5:28 AM | Vehicle Accident With Injuries | Letsch, M | 03313 Park Av

Officers responded to a motor vehicle accident with injuries on Park Avenue. Investigation showed a Toyota Camry was traveling at a very high rate of speed north on Park Ave just above Jackman when it crossed into the southbound lanes, lost control went into the air and struck 2 trees before coming to a stop. The operator was located in the back seat and was extricated from the vehicle with non-life-threatening injuries.

20-26583 | 2:22 PM | Assistance | Newkirchen, L | 00305 Westway Rd

Officers assisted the family of a teenage resident who was killed in a motor vehicle crash on Block Island.

Jake Panus was riding partially outside the passenger side of a vehicle when he was struck by a telephone pole causing his death and serious injury to a second teen. The 16 year old Fairfield female driver from Mill Hill Rd was charged with several crimes related to his death including DUI

20-28542 | 4:23 PM | Theft From Motor Vehicle | Wells, K | 00350 Jennings Rd

After two males were arrested for stealing packages from a home they were released and then were caught entering vehicles at Star Towing. Charged with Burglary 3rd, Criminal Attempt/Larceny 6th, and Criminal Mischief. Both made bail.

20-29052 | 4:41 PM | Missing Person | Wells, K | 00191 Short Hill La

On the evening of 8/28/20, ECC received a call that Larry Dunn, brother of Deputy Fire Chief Kyran Dunn, had been missing for seven hours and has Alzheimer's.

Upon receiving the call, Sergeant Wiltsie took command and coordinated a response that demonstrated an in depth knowledge of resources and inter-agency cooperation, including the Fire Department, Eagle 2, CSP K-9, and Officer DeAngelis as a drone pilot.

Officer Wells was the lead investigator, disseminated important, timely information, and coordinated with the bloodhound from CSP Litchfield for the K-9 track in multiple locations. Officer DeAngelis responded to pilot his drone to assist with the search. Officers Gonzalez, Bok, Procaccini, and Gorton also assisted with searching the Lake Mohegan Trails and neighborhood streets. Officer Koukoulas filtered through all of the calls to the front desk reporting possible sightings.

Special Services Sergeant Paris and Officer Letsch immediately offered their assistance with the search, and Sergeant Paris also coordinated with resources from Fairfield and Bridgeport to obtain possible surveillance footage (Fusion Center and Sacred Heart University Public Safety).

Detective Sergeant Vanderheyden responded to the Trumbull Mall with Detectives Nadeau and Buckmir, and were able to obtain surveillance footage establishing that this was Dunn's last known location, as well as his direction of travel from there. Detective Lieutenant Riendeau, with Detectives Vaspasiano and Fucci performed a neighborhood canvas in search of possible sightings or "RING" footage.

Lieutenant Granata and Sergeant Stahl, while off duty, posted pictures and information over social media and coordinated with News 12.

All dispatchers played an important supporting role in gathering and communicating information to and from the public and assisting agencies.

After approximately 9 hours missing, Dunn was found by a friend in Bridgeport in good health other than some mild dehydration, and was transported by AMR for medical attention.

Special thanks to the assisting agencies: Fairfield Fire Department, CT State Police Litchfield, and Eagle 2.

This event showed great examples of strong leadership, knowledge, teamwork, and overall excellence. Fantastic job by all!!

Special Services Bureau

Traffic Safety Unit	Jan	Feb	Mar	Apr	May	Jun	Jul	Aug	Sep	Oct	Nov	Dec
Traffic Stops	492	292	99	0	167	113	326	694				
Infractions Issued	188	95	20	0	0	1	36	305				
Misdemeanor Summons	10	6	5	0	1	1	6	16				
Accidents Investigated	16	30	15	0	13	28	25	25				
Child Seat Installations	14	34	15	0	0	2	5	0				
DUI Arrests	0	2	1	0	0	0	1	2				

Traffic Crash Unit	Jan	Feb	Mar	Apr	May	Jun	Jul	Aug	Sep	Oct	Nov	Dec
Accidents Investigated	73	51	40	20	20	43	53	70				
Accidents with Injuries	4	6	5	0	1	6	6	6				
Search Warrants	3	0	4	4	5	2	6	4				
Arrest Warrants	1	1	0	0	3	1	4	3				
Misdemeanor Summons	3	2	6	0	3	8	5	4				
Infractions Issued	17	8	18	11	7	15	11	113				
Fatalities	0	0	1	0	1*	0	2	0				

- Assist Milford Police with a crash investigation
- Investigated serious MVA on Park Avenue
- Distracted driver campaign

Animal Control	Jan	Feb	Mar	Apr	May	Jun	Jul	Aug	Sep	Oct	Nov	Dec
Complaints	65	70	68	66	92	127	121	118				
Wildlife Complaints	23	30	34	32	39	78	64	62				
Animals Tested for Rabies	0	1	5	0	1	3	0	6				
Animals Positive / Rabies	0	0	1	0	0	0	0	0				
Animal Bites	2	1	2	1	2	1	6	2				
Written Warnings	4	4	2	4	8	5	6	4				
Infractions	1	1	0	2	0	1	1	1				
Misdemeanors	0	0	0	0	1	0	0	0				

<u>Lake Mohegan Enforcement:</u> Periodic patrols conducted.

Animal Control is allowing the public to come in to see the dogs/cats by appointment only.

Had a bear sighting on Lampwick Lane on 8/3/2020.

Traffic Enforcement Targeted Areas

- Redding Road
- Round Hill Road
- Rowland Road
- Crestwood Road
- Hulls Highway
- Burr Street
- Palamar Drive

- Pansy Road
- Stratfield Road
- Brookside Drive
- S Pine Creek Road
- Congress Street
- Wilson Street
- N Benson Road

Other Activities

- Distracted Driving Campaign. Approximately \$63,000 in fines issued
- Assisted with the Special Olympics Dream Ride
- Coordinated Freedom Isn't A Free Ride event
- Conducted training in new parking enforcement units
- Coordinated Crossing Guard training

Marine Unit	April	May	JUN	JUL	AUG	SEPT	OCT
Complaints	5	12	19	34	28		
Boats Towed	0	1	2	2	1		
Written Warnings	0	0	0	0	0		
Arrests	0	0	0	0	0		
Safety Inspections	0	1	4	0	0		
Total Calls For Service	6	13	23	34	28		
Hours Underway	2	10	75	165	145		
Community Events	0	0	1	0	0		
Location Checks	1	12	3	11	12		
Fatalities	0	0	0	0	0		

Administrative Services Bureau

Training

- School Resource Officer Training
- Body Camera Training
- C.O.L.L.E.C.T. Training

Emergency Communications Center

	Jan	Feb	Mar	Apr	May	Jun	Jul	Aug	Sep	Oct	Nov	Dec
Total Incoming Calls	7,117	6,746	6,586	6,010	7,053	8,098	6,172	10,154				
Total 911 Calls	1,566	1,622	1,353	1,724	1,430	1,771	1,846	2,702				
Total Outgoing Calls	1,825	1,796	1,729	1,157	1,970	2,160	2,132	2,460				
Total CSFs Processed	3,816	3,419	3,237	4,079	3,678	3,125	3501	4,479				
% 911 Calls Under 10 Sec	95.95	95.31	96.33	97.23	96.43	96.32	96.48	78.65%				

Note: The decrease in 911 call answer percentage was due to the extreme call volume during Tropical Storm Isaias.

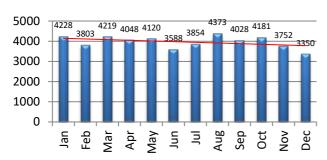
Section 3: Statistical Activity Summary

TOTAL CALLS FOR SERVICE

Calls for Service	Jan	Feb	Mar	Apr	May	Jun	Jul	Aug	Sep	Oct	Nov	Dec	YTD
2019	4228	3803	4219	4048	4120	3588	3854	4373	4028	4181	3752	3350	47,544
2020	3807	3416	3266	4075	3675	3125	3501	4476					29,341

Note: Includes miscellaneous calls that may not be listed under the call analysis section

Calls For Service - 2019



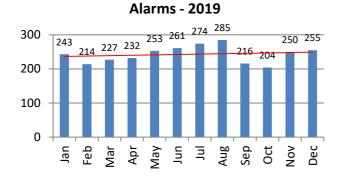
Calls for Service - 2020

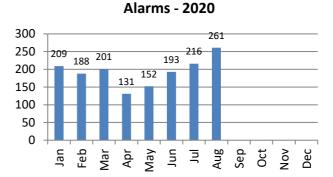


ALARM RESPONSE SUMMARY

Total Alarms	Jan	Feb	Mar	Apr	May	Jun	Jul	Aug	Sep	Oct	Nov	Dec	YTD
2019	243	214	227	232	253	261	274	285	216	204	250	255	2,914
2020	209	188	201	131	152	193	216	261					1,551

False Alarms	Jan	Feb	Mar	Apr	May	Jun	Jul	Aug	Sep	Oct	Nov	Dec	YTD
2019	243	211	227	232	250	261	274	283	215	203	250	254	2,903
2020	209	182	201	131	152	192	216	261					1,544





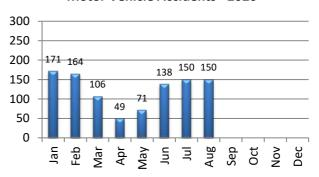
MOTOR VEHICLE ACTIVITY

MV Accidents	Jan	Feb	Mar	Apr	May	Jun	Jul	Aug	Sep	Oct	Nov	Dec	YTD
2019	188	179	208	219	216	222	238	189	226	226	237	249	2,597
2020	171	164	106	49	71	138	150	150					999

Motor Vehicle Accidents - 2019

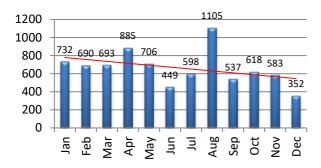


Motor Vehicle Accidents - 2020

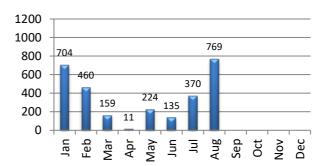


MV Enforcement	Jan	Feb	Mar	Apr	May	Jun	Jul	Aug	Sep	Oct	Nov	Dec	YTD
Warnings - 2019	328	325	310	254	273	223	269	353	294	328	278	222	3,457
2020	438	305	109	4	214	129	324	371					1,894
Infractions - 2019	317	290	315	575	367	171	279	675	199	249	258	103	3,798
2020	220	125	24	3	5	4	42	377					800
Misdemeanor - 2019	65	55	48	46	53	42	37	59	29	25	33	24	516
2020	34	18	14	0	1	1	3	16					87
Custodial - 2019	13	12	7	9	6	13	8	9	8	8	5	6	104
2020	5	5	2	0	2	1	3	1					19
DUI Arrests - 2019	9	5	6	8	5	9	3	9	6	8	9	10	87
2020	4	7	4	1	2	6	4	5					33
MV Contacts - 2019	732	690	693	885	706	449	598	1105	537	618	583	352	7,948
2020	704	460	159	11	224	135	370	769					2,832

MV Contacts - 2019



MV Contacts - 2020



Fairfield Police Commission - Monthly Report

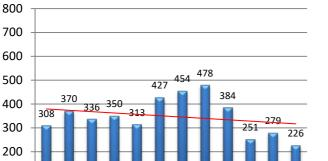
August 2020

MV Enforcement: Type	Jan	Feb	Mar	Apr	May	Jun	Jul	Aug	Sep	Oct	Nov	Dec	YTD
Speeding Violations	158	92	20	0	3	5	48	32					358
Seatbelt Violations	3	1	1	0	0	0	1	39					45
Registration Violations	51	35	10	0	1	0	3	11					111
License Violations	8	11	14	2	1	5	4	10					55
Distracted Driving	3	7	4	0	0	2	1	307					324
Suspended Licence	18	11	7	1	2	0	10	13					62
Stop Sign Violations	83	22	15	2	26	10	24	31					213
Traffic Light Violation	6	9	2	0	3	2	2	4					28

The above incidents are a overview of common violations. These statistics are not the only motor vehicle enforcement actions taken. The above show top 6 violations for the month.

PARKING TICKET SUMMARY

Total Issued	Jan	Feb	Mar	Apr	May	Jun	Jul	Aug	Sep	Oct	Nov	Dec	YTD
2019	308	370	336	350	313	427	454	478	384	251	279	226	4176
2020	267	209	115	7	148	374	785	300					2205



Apr May Jun Jul Aug Sep Oct

100

0

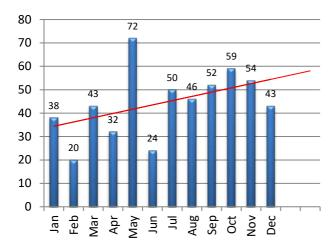
Parking Tags Issued 2019



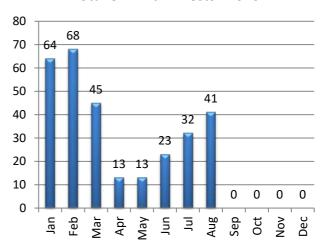
CRIMINAL ARREST SUMMARY

Criminal Arrests by Month	Jan	Feb	Mar	Apr	May	Jun	Jul	Aug	Sep	Oct	Nov	Dec	YTD
Larceny - 2019	26	7	28	23	46	19	31	33	34	44	37	32	360
2020	46	52	32	6	10	14	24	28					212
Vandalism - 2019	3	1	1	0	10	1	1	1	1	1	1	2	23
2020	2	3	10	4	0	2	1	1					23
	•			•		•	•	•		•			
MV Theft / Attempt -2019	0	1	0	0	0	0	1	0	1	0	0	0	3
2020	1	0	0	0	1	0	0	1					3
Burglary / Attempt - 2019	6	9	8	1	8	0	10	3	11	8	5	6	75
2020	12	7	1	2	2	3	3	9					39
•													
Assault - 2019	3	2	5	6	5	4	5	5	3	6	11	3	58
2020	2	6	2	1	0	4	4	2					21
Robbery - 2019	0	0	1	2	3	0	2	4	2	0	0	0	14
2020	1	0	0	0	0	0	0	0					1
2019	38	20	43	32	72	24	50	46	52	59	54	43	533
2020	64	68	45	13	13	23	32	41	0	0	0	0	299

Total Criminal Arrests - 2019



Total Criminal Arrests - 2020



Domestic Violence Arrests	Jan	Feb	Mar	Apr	May	Jun	Jul	Aug	Sep	Oct	Nov	Dec	YTD
2020	8	6	9	2	8	4	8	5					50

CALLS FOR SERVICE BREAKDOWN

		Jan	Feb	Mar	Apr	May	Jun	Jul	Aug	Sep	Oct	Nov	Dec	Total
911 HANG UP	2019	6	8	9	7	10	5	5	6	11	11	3	8	89
311 HANG OF	2020	7	7	7	2	3	13	8	6					53
ABANDONED MOTOR VEHCILE	2019	9	8	14	6	4	9	14	5	7	5	10	4	95
ABANDONES MOTOR VEHICLE	2020	7	7	5	4	7	4	5	10					49
AIRCRAFT CRASH	2019	0	0	0	0	0	0	0	0	0	0	0	0	0
, and it is a second	2020	0	0	0	0	0	0	0	0					0
AIRPLANE ACCIDENT	2019	0	0	0	0	0	0	0	0	0	0	0	0	0
ANN ENVERGEDENT	2020	0	0	0	0	0	0	0	0					0
ALARM	2019	0	0	0	0	0	0	0	1	0	0	0	0	1
/ LE ANNO	2020	0	0	0	0	0	0	0	0					0
ALARM EXCUSED	2019	0	3	0	0	3	0	1	1	1	1	0	1	11
ALAMMI EXCOSED	2020	0	6	0	0	0	0	0	0					6
ALARM FALSE	2019	243	211	227	232	250	261	273	283	215	203	250	254	2902
/ LA MINITALSE	2020	209	182	201	131	152	193	216	261					1545
ANIMAL COMPLAINT	2019	66	73	117	90	103	125	120	127	100	99	76	61	1157
, attach to deliver of the control o	2020	57	84	84	73	86	125	128	116					753
ANIMAL RESCUE	2019	0	2	1	1	0	3	2	0	1	0	1	0	11
7 WHITH E RESCO	2020	0	0	0	1	1	3	1	0					6
ANY SITUATION	2019	8	14	7	6	13	9	16	11	1	10	15	5	115
,	2020	6	1	10	6	3	13	14	34					87
ASSAULT	2019	2	3	4	2	3	1	0	3	2	1	5	1	27
	2020	1	4	2	0	0	3	4	0					14
ASSAULT IN PROGRESS	2019	0	0	0	0	0	0	0	0	0	0	0	0	0
	2020	0	0	0	0	0	0	0	0					0
ASSISTANCE	2019	186	180	174	171	181	186	177	171	216	210	175	156	2183
. 55.57,4162	2020	163	159	107	106	134	151	134	159					1113
BANK ESCORT	2019	22	15	21	22	22	20	22	22	19	22	16	21	244
<i>5,</i> 2555	2020	23	19	22	18	11	12	23	21					149
BOAT CRASH	2019	0	0	0	0	0	0	0	0	0	0	0	0	0
207.1. 617.011	2020	0	0	0	0	0	0	0	0					0

		Jan	Feb	Mar	Apr	May	Jun	Jul	Aug	Sep	Oct	Nov	Dec	Total
BOAT FIRE (AT DOCK)	2019	0	0	0	0	0	0	0	0	0	0	0	0	0
BOAT FIRE (AT DOCK)	2020	0	0	0	0	0	0	0	0					0
BOMB THREAT	2019	0	0	0	0	0	0	0	0	0	0	0	0	0
BOIND TIREAT	2020	0	0	0	0	0	0	0	0					0
BREACH OF PEACE	2019	46	35	54	37	54	67	43	53	52	51	50	39	581
BREACHOLLEACE	2020	40	49	46	42	64	45	67	62					415
BURGLARY	2019	0	3	1	2	1	1	1	1	1	1	0	5	17
Bondban	2020	2	3	0	0	0	1	2	3					11
BURGLARY - RESIDENCE	2019	2	1	1	0	4	1	6	2	1	0	0	0	18
BONGE/INT RESIDENCE	2020	8	1	1	2	2	2	0	2					18
BURGLARY - COMMERCIAL	2019	4	1	3	0	0	6	4	2	3	3	0	0	26
BONGLANT COMMENCIAL	2020	1	5	3	2	0	2	2	1					16
BURGLARY - GARAGE	2019	1	0	0	0	0	0	1	5	0	3	0	3	13
BONGLANT GANAGE	2020	2	2	1	0	4	2	2	7					20
BURGLARY - SCHOOL	2019	0	0	0	0	0	0	0	0	0	0	0	0	0
BONGLANT - SCHOOL	2020	1	1	0	0	1	0	0	0					3
BURGLARY ATTEMPT	2019	1	1	0	1	1	0	0	2	1	1	1	0	9
BONGLANT ATTENIT	2020	0	0	0	0	0	0	0	0					0
BURGLARY ATTEMPT - RESIDENCE	2019	0	0	1	0	3	1	5	1	1	2	0	0	14
BONGLANT ATTENITY RESIDENCE	2020	0	1	0	1	1	0	0	1					4
BURGLARY ATTEMPT - COMMERCIAL	2019	0	0	2	0	0	0	0	1	1	2	0	0	6
BONGLANT ATTEMPT - COMMENCIAL	2020	0	3	2	0	0	1	0	0					6
BURGLARY ATTEMPT - SCHOOL	2019	0	0	0	0	0	0	0	0	0	0	0	0	0
BONGLANT ATTENITY SCHOOL	2020	0	1	0	0	0	0	0	0					1
BURGLARY IN PROGRESS	2019	0	0	0	0	0	0	0	0	0	0	0	0	0
BONGLANT IN THOUNESS	2020	1	0	0	0	0	0	0	0					1
BUSINESS/LOCATION CHECK	2019	1352	1192	1271	1086	1096	761	703	888	985	1047	823	745	11949
505/WE55/ EGGATION CITECK	2020	937	929	1323	2289	1335	665	581	531					8590
CANCEL 911 HANG-UP	2019	0	2	1	0	3	1	0	0	1	0	0	1	9
CANCEL SIT HANG-OF	2020	1	1	1	1	1	0	0	2					7
CANCELLED ALARM	2019	51	49	46	42	61	63	44	59	47	45	53	48	608
CANCELLE ALAMY	2020	58	55	54	35	41	36	44	71					394

		Jan	Feb	Mar	Apr	May	Jun	Jul	Aug	Sep	Oct	Nov	Dec	Total
COMMUNITY EVENT	2019	46	42	25	39	64	43	46	34	85	91	108	29	652
COMMONITY	2020	28	37	24	8	6	26	11	11					151
DEAD ANIMAL ON ROADWAY	2019	2	0	2	2	1	4	1	2	4	6	4	0	28
DEAD AMINIAE ON ROADWAT	2020	1	4	2	5	5	2	6	2					27
DEAD ON ARRIVAL	2019	2	2	3	6	0	3	5	4	1	3	4	2	35
DEAD ON ARRIVAL	2020	2	3	2	4	3	1	2	3					20
DOOR UNLOCKED	2019	11	5	5	6	6	3	2	4	10	10	6	3	71
BOOK ONLOCKED	2020	6	6	2	2	0	3	2	3					24
DROWNING	2019	0	0	0	0	0	0	0	1	0	0	0	0	1
DROWNING	2020	0	0	0		0	0	0	0					0
EMERGENCY MEDICAL CALL	2019	272	264	261	272	263	262	256	263	274	267	312	290	3256
EWENGENCT WEBICAL CALL	2020	251	348	242	297	314	295	285	252					2284
ESCAPE	2019	0	0	0	0	0	0	0	0	0	0	0	0	0
ESCALE	2020	0	0	0	0	0	0	0	0					0
FIRE	2019	0	2	1	0	0	0	0	0	0	0	0	1	4
TINE	2020	0	0	0	0	0	1	0	0					1
FIREWORKS COMPLAINT	2019	1	0	3	0	11	8	29	5	3	2	0	2	64
TIKEWOKKS COMPLAINT	2020	1	0	3	1	10	47	62	5					129
FOLLOW UP INVESTIGATION	2019	1	1	2	0	0	0	0	0	0	1	0	0	5
TOLLOW OF INVESTIGATION	2020	0	0	0	0	0	0	0	0					0
FUNERAL ESCORT	2019	28	13	10	12	15	16	20	15	17	13	20	17	196
FONERAL ESCORT	2020	20	12	13	6	4	4	10	5					74
GPS ALERT	2019	0	0	0	0	1	5	0	0	0	0	0	0	6
OF 3 ALLINI	2020	0	0	0	0	0	0	1	0					1
HARASSMENT	2019	16	16	13	12	18	14	14	10	15	15	14	10	167
HARASSWEW	2020	16	14	8	7	17	22	18	19					121
HOMICIDE	2019	0	1	0	0	0	0	0	0	0	0	0	0	1
HOWIEDE	2020	0	0	0	0	0	0	0	0					0
ICE / WATER RESCUE	2019	0	0	0	0	0	0	0	0	0	0	0	0	0
ICL / WATER REJCUL	2020	0	0	0	0	0	0	0	0					0
INFORMATION	2019	30	20	46	30	33	45	18	31	34	38	30	27	382
IN ONVATION	2020	46	45	98	372	298	82	94	59					1094

		Jan	Feb	Mar	Apr	May	Jun	Jul	Aug	Sep	Oct	Nov	Dec	Total
INTOXICATED SUBJECT	2019	4	5	11	8	3	7	5	4	18	4	6	3	78
INTOXICATED SUBJECT	2020	7	4	4	1	4	2	1	2					25
INVESTIGATION	2019	140	118	157	140	202	155	151	184	193	187	178	168	1973
INVESTIGATION	2020	155	148	117	94	158	185	174	197					1228
INVESTIGATION- SENIOR CITIZEN	2019	0	1	2	0	0	1	1	0	1	1	0	1	8
INVESTIGATION SENIOR CITIZEN	2020	1	0	2	1	0	2	0	0					6
INVESTIGATION-ARREST	2019	1	0	7	1	3	1	0	7	2	1	1	1	25
TIVESTIGATION AUTOEST	2020	0	3	1	0	2	0	0	1					7
INVESTIGATION-BAD CHECK	2019	1	0	0	0	0	0	0	0	0	0	0	0	1
IIIVESTIGATION BAB CITECK	2020	0	0	0	0	0	1	0	0					1
INVESTIGATION-COUNTERFEIT	2019	2	1	0	0	1	2	2	0	0	1	2	1	12
INVESTIGATION-COONTERLET	2020	2	1	2	1	1	0	0	0					7
INVESTIGATION-CREDIT CARD FRAUD	2019	3	3	3	2	1	1	2	1	2	1	1	1	21
INVESTIGATION CREDIT CARD TRAOD	2020	4	3	1	0	1	0	0	0					9
INVESTIGATION-FINANCIAL CRIME	2019	0	2	2	0	3	2	1	2	0	3	4	1	20
INVESTIGATION-LINANCIAE CRIME	2020	0	0	5	1	1	1	1	0					9
INVESTIGATION-FORGERY	2019	3	0	2	2	6	9	3	2	1	2	3	0	33
INVESTIGATION-FORGERT	2020	4	4	1	0	0	2	1	8					20
INVESTIGATION-INTERNET CRIME	2019	4	0	3	1	3	3	4	0	0	4	0	1	23
INVESTIGATION-INVERNMET CHIME	2020	0	1	0	0	0	2	0	4					7
INVESTIGATION-WARRANT ARREST	2019	13	13	17	20	12	9	14	6	14	13	8	17	156
IIIVESTIGATION-WARRAINT ARREST	2020	17	12	2	0	2	1	5	3					42
LARCENY IN PROGRESS	2019	1	0	0	0	0	0	2	1	0	0	0		4
LARCENT IN FROGRESS	2020	1	0	0	0	0	1	0	1					3
LARCENY/THEFT	2019	16	21	19	27	17	23	32	21	28	30	13	32	279
LARCENT/THEFT	2020	22	11	15	5	12	30	19	28					142
LARCENY-EMPLOYEE THEFT	2019	4	0	1	1	0	2	2	0	0	0	1		11
LANCEINT-LIVIPLOTEE INTERT	2020	0	0	0	0	0	0	0	0					0
LARCENY-IDENTITY THEFT	2019	14	5	8	10	6	10	15	9	5	7	9	2	100
LANCLINI-IDENTITY THEFT	2020	13	4	6	7	9	5	6	6					56
LOCKOUT	2019	0	0	0	0	0	0	0	0	0	0	0		0
LOCKOOT	2020	0	0	0	0	0	1	0	0					1

		Jan	Feb	Mar	Apr	May	Jun	Jul	Aug	Sep	Oct	Nov	Dec	Total
M.V. ACCIDENT	2019	166	154	183	194	183	193	214	169	201	203	218	222	2300
IVI.V. ACCIDENT	2020	150	153	94	44	63	119	130	138					891
M.V. ACCIDENT WITH INJURIES	2019	25	25	25	25	33	28	24	20	24	23	20	27	299
W.V. ACCIDENT WITH INJUNIES	2020	21	11	12	5	8	19	20	12					108
MASS CASUALTY INCIDENT	2019	0	0	0	0	0	0	0	0	0	0	0	0	0
MASS CASOALTT INCIDENT	2020	0	0	0	0	0	0	0	0					0
MEDICAL ALARM	2019	1	2	3	3	4	1	2	3	3	2	1	2	27
WEDICAL ALAKW	2020	3	0	2	4	0	0	2	2					13
MENTAL PATIENT	2019	10	3	5	3	1	4	9	2	3	4	1	4	49
MENTALTATIENT	2020	3	1	1	14	7	6	2	6					40
MISSING PERSON	2019	1	3	4	1	3	5	0	3	2	2	1	4	29
MISSING FERSON	2020	3	5	1	3	4	2	5	2					25
NARCOTIC VIOLATION IN PROGRESS	2019	0	0	0	0	0	0	0	0	0	1	0	0	1
NARCOTTC VIOLATION IN TROCKESS	2020	1	0	0	0	0	0	0	0					1
NARCOTICS VIOLATION	2019	4	6	4	2	2	3	11	5	2	12	7	4	62
NARCOTICS VIOLATION	2020	4	4	3	0	3	0	0	1					15
NOISE COMPLAINT	2019	18	11	15	20	36	42	33	37	58	45	34	17	366
NOISE COMPLAINT	2020	14	10	10	12	65	56	46	60					273
OFFICER NEEDS ASSISTANCE	2019	0	0	0	0	0	0	0	0	0	0	0	0	0
OTTICER NEEDS ASSISTANCE	2020	0	0	0	0	0	0	0	0					0
OTHER RESCUE	2019	1	0	0	0	2	1	0	0	0	0	0	0	4
OTTIER RESCOE	2020	0	0	0	0	0	0	0	0					0
PACOS ASSIGNMENT	2019	32	15	21	13	15	15	19	36	41	30	16	18	271
r ACOS ASSIGNIMENT	2020	130	93	42	6	88	63	105	64					591
PARKING VIOLATION	2019	34	23	38	48	46	47	49	25	80	39	40	29	498
TARRING VIOLATION	2020	37	25	29	18	34	101	107	62					413
PISTOL PERMIT APPLICATION	2019	21	10	7	7	4	15	7	11	6	12	9	19	128
FISTOL PERIVIT APPEICATION	2020	14	22	13	0	0	64	103	93					309
RECKLESS DRIVER	2019	19	26	25	25	45	21	30	30	38	33	33	31	356
NECKLESS DRIVER	2020	29	18	27	14	27	29	33	29					206
RECOVERED PROPERTY	2019	20	8	14	10	16	18	20	17	26	11	17	12	189
RECOVERED FROFERIT	2020	19	10	13	18	21	22	22	16					141

		Jan	Feb	Mar	Apr	May	Jun	Jul	Aug	Sep	Oct	Nov	Dec	Total
RIOT	2019	0	0	0	0	0	0	0	0	0	0	0	0	0
RIOT	2020	0	0	0	0	0	0	0	0					0
ROAD HAZARD	2019	37	34	47	35	33	78	86	58	34	51	36	49	578
NOAD HAZAND	2020	24	19	14	35	26	36	33	311					498
ROBBERY	2019	0	0	0	3	4	1	0	2	1	2	0	1	14
KOBBEKT	2020	1	0	0	1	0	0	0	0					2
ROBBERY IN PROGRESS	2019	0	0	0	0	0	0	0	0	0	0	0	0	0
NOBBENT IN THOUNESS	2020	0	0	0	0	0	0	0	0					0
SEX VIOLATION	2019	0	0	1	0	1	1	1	0	1	0	1	1	7
SEXTIGERIEN	2020	0	1	1	0	0	0	1	1					4
SEX VIOLATION IN PROGRESS	2019	0	0	0	0	0	0	0	0	0	0	0	0	0
SEX VIOLATION IN TROUBLESS	2020	0	0	0	0	0	0	0	0					0
SHOPLIFTER	2019	17	14	21	10	22	16	23	15	19	30	22	23	232
SHOTERTER	2020	31	31	24	14	21	30	22	20					193
STOLEN VEHICLE	2019	4	3	3	2	3	4	7	5	12	11	1	2	57
STOLEN VEHICLE	2020	6	4	4	6	5	12	16	21					74
STOLEN VEHICLE ATTEMPT	2019	0	0	0	0	0	0	0	0	1	0	0	0	1
STOLEN VEHICLE ATTENT	2020	1	0	0	0	0	0	0	0					1
STOLEN VEHICLE IN PROGRESS	2019	0	0	0	0	0	0	0	0	0	0	0	0	0
STOLEN VEHICLE IN TROCKESS	2020	0	0	0	0	0	0	0	0					0
STRUCTURE FIRE	2019	0	0	7	5	8	5	10	3	3	5	1	3	50
STRUCTURE	2020	2	8	5	3	0	12	6	9					45
SUICIDE	2019	0	0	0	1	0	0	1	1	0	1	0	0	4
3016122	2020	0	0	0	1	0	0	0	1					2
SUICIDE ATTEMPT	2019	0	0	2	0	0	0	2	1	2	1	0	1	9
SOICIDE ATTEIVITT	2020	1	1	0	0	1	1	1	1					6
SUICIDE THREAT	2019	4	4	7	1	4	6	4	1	6	3	4	4	48
JOICIDE TIMEAT	2020	6	4	5	3	3	4	5	2					32
SUSPICIOUS PERSON	2019	42	38	34	53	57	49	57	49	45	48	39	43	554
3031 101003 F EN3014	2020	54	31	33	22	28	24	41	43					276
SUSPICIOUS VEHICLE	2019	29	28	19	23	25	16	17	22	23	27	21	28	278
SOSI ICIOOS VEITICEE	2020	19	24	21	22	18	16	22	18					160

		Jan	Feb	Mar	Apr	May	Jun	Jul	Aug	Sep	Oct	Nov	Dec	Total
TEST	2019	0	0	0	0	0	0	10	12	13	5	5	6	51
11.31	2020	14	5	3	3	3	3	5	7					43
THEFT FROM MOTOR VEHICLE?	2019	9	14	31	22	10	13	42	26	42	35	18	24	286
THE T TROWN WOTOR VEHICLE	2020	33	37	33	40	36	36	46	75					336
TRAFFIC CONTROL MALFUNCTION	2019	4	5	5	6	9	5	17	7	5	4	8	5	80
TRAFFIC CONTROL WALL ONCHON	2020	2	1	4	3	3	2	11	11					37
TRAIN ACCIDENT	2019	0	0	0	0	0	0	0	0	0	0	0	0	0
TIVAIIV ACCIDENT	2020	0	0	0	0	0	0	0	0					0
TRESPASSER	2019	7	8	12	11	9	14	7	3	6	7	8	13	105
THEST ASSER	2020	5	10	10	26	7	17	21	15					111
UNKNOWN TROUBLE	2019	0	0	0	0	1	0	0	1	1	0	0	0	3
ONKNOWN TROOBLE	2020	0	0	0	0	0	0	1	0					1
VANDALISM IN PROGRESS	2019	0	0	1	0	0	0	0	0	0	0	0	0	1
VANDALISIVI IIV I NOGRESS	2020	0	0	1	0	0	0	0	0					1
VANDALISM MISCELLANEOUS	2019	2	0	7	4	4	5	4	2	3	4	1	4	40
VAIVDALISIVI WIISCELLANEOOS	2020	6	6	5	2	8	7	9	6					49
VANDALISM TO STRUCTURE	2019	1	3	1	0	1	0	4	2	0	2	2	1	17
VANDALISM TO STRUCTURE	2020	1	1	2	0	3	1	1	0					9
VANDALISM TO VEHICLE	2019	3	1	1	3	5	4	3	7	5	8	9	6	55
VAINDALISINI TO VEHICLE	2020	8	7	6	2	4	3	3	3					36
VESSEL INSPECTION	2019	0	0	0	0	5	3	3	1	0	0	0	0	12
VESSEE INSI ECTION	2020	0	0	0	0	0	4	0	1					5
WATER RESCUE	2019	0	0	0	0	1	1	1	2	0	1	0	1	7
WATER RESCOE	2020	0	1	0	1	1	3	3	1					10
WIRES DOWN	2019	3	6	26	2	3	11	15	12	1	19	1	5	104
WINES DOWN	2020	1	2	0	1	1	2	11	91					109